




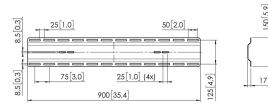
## RISE A 112 Stud Wall Adapter RISE 200x

## **Key Benefits**

- For mounting on the RISE floor-wall solutions
- Complete your RISE Display lift with handy accessories


The RISE A 112 stud wall adapter makes it easy to mount your RISE 2005 or 2008 on a (weak) stud wall. The stud wall adapter is 90 centimetres wide, allowing you to mount the lift in your preferred position. Because the vertical beams of a stud wall are 45 centimetres apart, when the adapter is used in combination with the RISE A 112, it is even possible to mount the RISE lift between two studs.







## RISE A 112 Stud Wall Adapter RISE 200x



## **Specifications**

Adjustable depth
Adjustable height
Article number (SKU)
EAN single box

Colour Certifications TÜV certified Guarantee Yes

No

7301120

8712285406485

White TÜV Yes 5 years

VOGEL'S HOLDING BV (©)

All rights reserved.
Subject to printing errors, technical and price amendments.

Date: 2024-11-04

